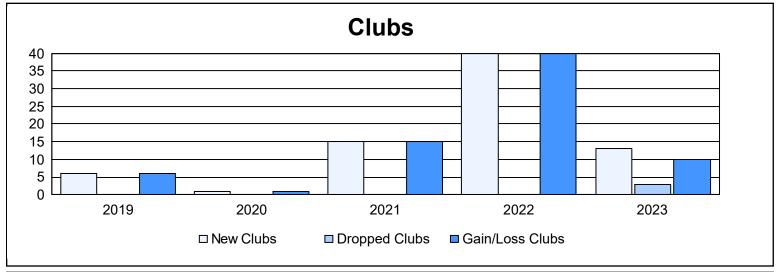
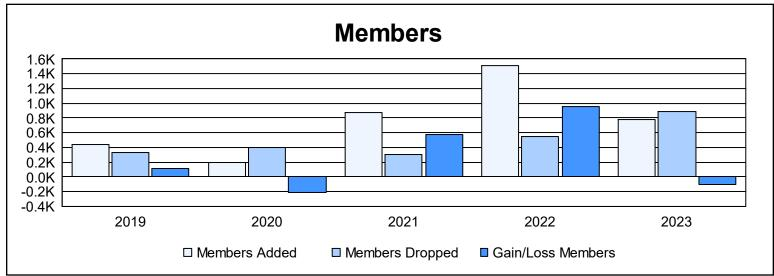
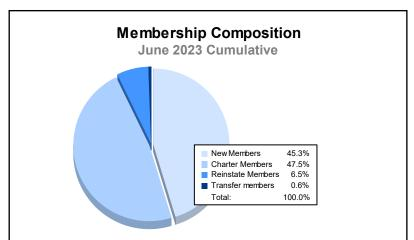
District 325 G

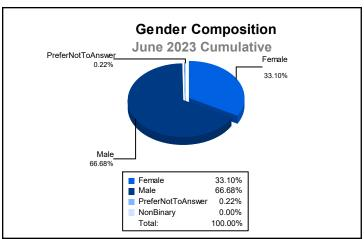
As of June 2023 Cumulative

Year	New Clubs	Dropped Clubs	Gain/ Loss Clubs	New Members	Charter Members	Reinstate Members	Transfer Members	Total Member Added	Total Members Dropped	Gain/ Loss Members
2018-2019	6	0	6	211	204	29	0	444	332	112
2019-2020	1	0	1	153	29	11	0	193	403	-210
2020-2021	15	0	15	437	393	50	0	880	301	579
2021-2022	40	0	40	512	955	32	6	1,505	550	955
2022-2023	13	3	10	355	372	51	5	783	890	-107
Average	15	1	14	334	391	35	2	761	495	266









MBR0065 Page 2 of 2 10/6/2023 2:54:39PM